Cleaning And Disinfecting Your Facility



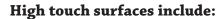
Everyday Steps, Steps When Someone is Sick, and Considerations for Employers

How to clean and disinfect

Wear disposable gloves to clean and disinfect.

Clean

 Clean surfaces using soap and water. Practice routine cleaning of frequently touched surfaces.



Tables, doorknobs, light switches, countertops, handles, desks, phones, keyboards, toilets, faucets, sinks, etc.



Disinfect

- Clean the area or item with soap and water or another detergent if it is dirty.
 Then, use a household disinfectant.
- Recommend use of <u>EPA-registered</u>
 <u>household disinfectant</u>.

 Follow the instructions on the label
 to ensure safe and effective use of

Many products recommend:

the product.

- Keeping surface wet for a period of time (see product label)
- Precautions such as wearing gloves and making sure you have good ventilation during use of the product.

 Diluted household bleach solutions may also be used if appropriate for the surface. Check to ensure the product is not past its expiration date. Unexpired household bleach will be effective against coronaviruses when properly diluted.

Follow manufacturer's instructions for application and proper ventilation. Never mix household bleach with ammonia or any other cleanser.

Leave solution on the surface for **at least 1 minute**

To make a bleach solution, mix:

 5 tablespoons (1/3rd cup) bleach per gallon of water

OR

- 4 teaspoons bleach per quart of water
- · Alcohol solutions with at least 70% alcohol.

Soft surfaces

For soft surfaces such as **carpeted floor**, **rugs**, **and drapes**

 Clean the surface using soap and water or with cleaners appropriate for use on these surfaces.





 Launder items (if possible) according to the manufacturer's instructions. Use the warmest appropriate water setting and dry items completely.

OR

 Disinfect with an EPA-registered household disinfectant. <u>These</u> <u>disinfectants</u> meet EPA's criteria for use against COVID-19.

Electronics

 For electronics, such as tablets, touch screens, keyboards, remote controls, and ATM machines



- Consider putting a wipeable cover on electronics.
- Follow manufacturer's instruction for cleaning and dinfecting.
 - If no guidance, use alcohol-based wipes or sprays containing at least 70% alcohol. Dry surface thoroughly.

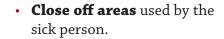
Laundry

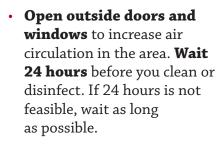
For clothing, towels, linens and other items



- Wear disposable gloves.
- Wash hands with soap and water as soon as you remove the gloves.
- Do not shake dirty laundry.
- Launder items according to the manufacturer's instructions. Use the warmest appropriate water setting and dry items completely.
- Dirty laundry from a sick person can be washed with other people's items.
- Clean and disinfect clothes hampers according to guidance above for surfaces.

Cleaning and disinfecting your building or facility if someone is sick









- Clean and disinfect all areas used by the sick person, such as offices, bathrooms, common areas, shared electronic equipment like tablets, touch screens, keyboards, remote controls, and ATM machines.
- If more than 7 days since the sick person visited or used the facility, additional cleaning and disinfection is not necessary.
 - Continue routing cleaning and disinfection.

When cleaning

 Wear disposable gloves and gowns for all tasks in the cleaning process, including handling trash.



- Additional personal protective equipment (PPE) might be required based on the cleaning/disinfectant products being used and whether there is a risk of splash.
- Gloves and gowns should be removed carefully to avoid contamination of the wearer and the surrounding area.
- Wash your hands often with soap and water for 20 seconds.
 - Always wash immediately after removing gloves and after contact with a sick person.

- Hand sanitizer: If soap and water are not available and hands are not visibly dirty, an alcohol-based hand sanitizer that contains at least 60% alcohol may be used. However, if hands are visibly dirty, always wash hands with soap and water.

Additional key times to wash hands include:

- After blowing one's nose, coughing, or sneezing.
- After using the restroom.
- Before eating or preparing food.
- After contact with animals or pets.
- Before and after providing routine care for another person who needs assistance (e.g., a child).

Additional Considerations for Employers

Educate workers
 performing cleaning, laundry,
 and trash pick-up to recognize the symptoms of COVID-19.



- Provide instructions on what to do if they develop <u>symptoms</u> within 14 days after their last possible exposure to the virus.
- Develop policies for worker protection and provide training to all cleaning staff on site prior to providing cleaning tasks.
 - Training should include when to use PPE, what PPE is necessary, how to properly don (put on), use, and doff (take off) PPE, and how to properly dispose of PPE.
- Ensure workers are trained on the hazards of the cleaning chemicals used in the workplace in accordance with OSHA's Hazard Communication standard (29 CFR 1910.1200).
- Comply with OSHA's standards on Bloodborne Pathogens (29 CFR 1910.1030), including proper disposal of regulated waste, and PPE (29 CFR 1910.132).

For facilities that house people overnight:

- Follow CDC's guidance for <u>colleges and universities</u>. Work with state and local health officials to determine the best way to isolate people who are sick and if temporary housing is needed.
- For guidance on cleaning and disinfecting a sick person's bedroom/bathroom, review CDC's guidance on disinfecting your home if someone is sick.

